

DAILY SPICES REPORT

26 Feb 2024

- JEERA
- DHANIYA
- TURMERIC



Kedia Stocks & Commodities Research Pvt. Ltd.





NCDEX Future Market Update

| Commodity | Expiry | Open | High | Low | Close | % Change |
|-----------|-----------|-----------|-----------|-----------|-----------|----------|
| TURMERIC | 19-Apr-24 | 15,314.00 | 15,470.00 | 15,190.00 | 15,302.00 | 0.33 |
| TURMERIC | 20-Jun-24 | 15,578.00 | 15,664.00 | 15,500.00 | 15,532.00 | 0.17 |
| JEERA | 20-Mar-24 | 25,990.00 | 26,390.00 | 25,800.00 | 26,215.00 | -0.70 |
| JEERA | 19-Apr-24 | 25,640.00 | 25,640.00 | 24,900.00 | 25,080.00 | -1.26 |
| DHANIYA | 19-Apr-24 | 7,790.00 | 7,848.00 | 7,758.00 | 7,780.00 | -0.08 |
| DHANIYA | 20-May-24 | 7,870.00 | 7,920.00 | 7,836.00 | 7,852.00 | -0.28 |

Spot Market Update

| Commodity | Place | Price | % Chg |
|----------------------------|-----------|-----------|-------|
| Jeera | उंझा | 29,807.40 | -0.32 |
| Jeera | जोधपुर | 31,750.00 | 0 |
| Dhaniya | गोंडल | 7,328.25 | -0.11 |
| Dhaniya | कोटा | 7,594.80 | -0.38 |
| Turmeric (Unpolished) | निजामाबाद | 13,569.70 | -1.93 |
| Turmeric (Farmer Polished) | निजामाबाद | 14,170.55 | -1.06 |

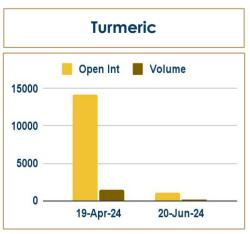
Currency Market Update

| Currency | Country | Rates |
|----------|------------|--------|
| USDINR | India | 82.89 |
| USDCNY | China | 7.20 |
| USDBDT | Bangladesh | 109.86 |
| USDHKD | Hongkong | 7.82 |
| USDMYR | Malaysia | 4.78 |
| USDAED | UAE | 3.67 |
| EURUSD | Europe | 1.08 |

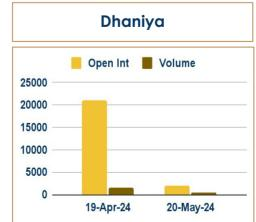
Open Interest Snapshot

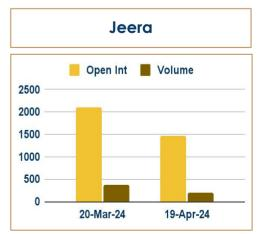
| Commodity | Expiry | % Change | % Oi Change | Oi Status |
|-----------|-----------|----------|-------------|------------------|
| TURMERIC | 19-Apr-24 | 0.33 | -0.63 | Short Covering |
| TURMERIC | 20-Jun-24 | 0.17 | 3.96 | Fresh Buying |
| JEERA | 20-Mar-24 | -0.70 | -2.09 | Long Liquidation |
| JEERA | 19-Apr-24 | -1.26 | 2.51 | Fresh Selling |
| DHANIYA | 19-Apr-24 | -0.08 | 0.29 | Fresh Selling |
| DHANIYA | 20-May-24 | -0.28 | 1.03 | Fresh Selling |

OI & Volume Chart



Disclaimer: http://bit.ly/2ziDavw





Page No. 2











Technical Snapshot



BUY JEERA MAR @ 26000 SL 25500 TGT 26600-27000. NCDEX

Spread

EERA APR-MAR

-1135.00

Observations

Jeera trading range for the day is 25550-26730.

Jeera prices dropped due to higher production prospects

In Gujarat, Cumin sowing witnessed very strong growth by nearly 103% with 530,030.00 hectares against sown area of 2022

Stockists are showing interest in buying on recent downfall in prices triggering short covering.

In Unjha, a major spot market, the price ended at 29807.4 Rupees dropped by -0.32 percent.

Trading Levels

| Commodity | Expiry | Close | R2 | R1 | PP | \$1 | \$2 |
|-----------|-----------|-----------|----------|----------|----------|----------|----------|
| JEERA | 20-Mar-24 | 26,215.00 | 26730.00 | 26480.00 | 26140.00 | 25890.00 | 25550.00 |
| JEERA | 19-Apr-24 | 25,080.00 | 25950.00 | 25520.00 | 25210.00 | 24780.00 | 24470.00 |

Disclaimer: http://bit.ly/2ziDavw











26 Feb 2024

Technical Snapshot



BUY DHANIYA APR @ 7750 SL 7650 TGT 7850-7950. NCDEX

Spread

DHANIYA MAY-APR

72.00

Observations

Dhaniya trading range for the day is 7706-7886.

Dhaniya gains amid lower sowing and robust export demand.

However, upside seen limited amid huge stocks with farmers and stockists.

In Nov 2023 around 3,058.06 tonnes of dhaniya was exported as against 3,918.54 tonnes in Oct 2023 showing a drop of 21.96%.

In Nov 2023 around 7,320.13 tonnes of dhaniya was imported as against 4,511.95 tonnes in Oct 2023 showing a rise of 62.23%.

Trading Levels

| Commodity | Expiry | Close | R2 | R1 | PP | \$1 | S2 |
|-----------|-----------|----------|---------|---------|---------|---------|-----------|
| DHANIYA | 19-Apr-24 | 7,780.00 | 7886.00 | 7834.00 | 7796.00 | 7744.00 | 7706.00 |
| DHANIYA | 20-May-24 | 7,852.00 | 7954.00 | 7904.00 | 7870.00 | 7820.00 | 7786.00 |

Disclaimer: http://bit.ly/2ziDavw









Technical Snapshot



BUY TURMERIC APR @ 15200 SL 15000 TGT 15300-15600. NCDEX

Spread

URMERIC JUN-APR

230.00

Observations

Turmeric trading range for the day is 15040-15600.

Turmeric gains supported by reduced supplies in the spot market.

However, upside seen limited as buying activities has been slower in expectation of new crops.

Export has been slow down in recent months and expected to increase in wake of series of festivals ahead.

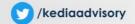
In Nizamabad, a major spot market, the price ended at 14170.55 Rupees dropped by -1.06 percent.

Trading Levels

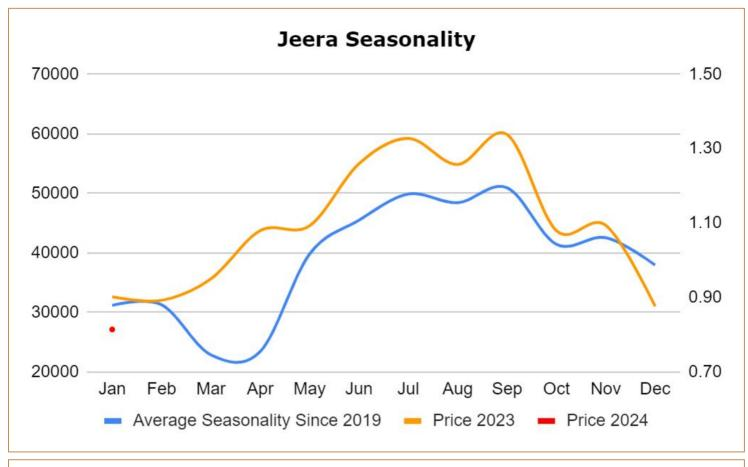
| Commodity | Expiry | Close | R2 | R1 | PP | \$1 | \$2 |
|-----------|-----------|-----------|----------|----------|----------|----------|----------|
| TURMERIC | 19-Apr-24 | 15,302.00 | 15600.00 | 15450.00 | 15320.00 | 15170.00 | 15040.00 |
| TURMERIC | 20-Jun-24 | 15,532.00 | 15730.00 | 15632.00 | 15566.00 | 15468.00 | 15402.00 |

Disclaimer: http://bit.ly/2ziDavw











Disclaimer: http://bit.ly/2ziDavw

Page No. 6

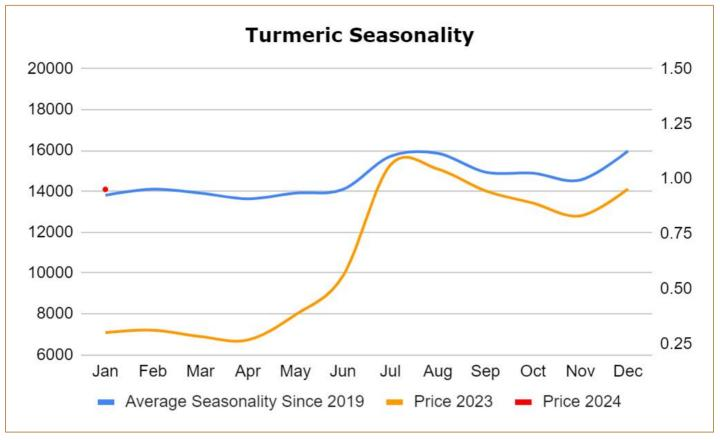














Disclaimer: http://bit.ly/2ziDavw













This Report is prepared and distributed by Kedia Stocks & Commodities Research Pvt Ltd. Our SEBI REGISTRATION NUMBER - INH000006156. for information purposes only. The recommendations, if any, made herein are expressions of views and/or opinions and should not be deemed or construed to be neither advice for the purpose of purchase or sale through KSCRPL nor any solicitation or offering of any investment /trading opportunity. These information/opinions/ views are not meant to serve as a professional investment guide for the readers. No action is solicited based upon the information provided herein. Recipients of this Report should rely on information/data arising out of their own investigations. Readers are advised to seek independent professional advice and arrive at an informed trading/investment decision before executing any trades or making any investments. This Report has been prepared on the basis of publicly available information, internally developed data and other sources believed by KSCRPL to be reliable. KSCRPL or its directors, employees, affiliates or representatives do not assume any responsibility for or warrant the accuracy, completeness, adequacy and reliability of such information/opinions/ views. While due care has been taken to ensure that the disclosures and opinions given are fair and reasonable, none of the directors, employees, affiliates or representatives of KSCRPL shall be liable for any direct, indirect, special, incidental, consequential, punitive or exemplary damages, including lost profits arising in any way whatsoever from the information/opinions/views contained in this Report. The possession, circulation and/or distribution of this Report may be restricted or regulated in certain jurisdictions by appropriate laws. No action has been or will be taken by KSCRPL in any jurisdiction (other than India), where any action for such purpose (s) is required. Accordingly, this Report shall not be possessed, circulated and/ or distributed in any such country or jurisdiction unless such action is in compliance with all applicable laws and regulations of such country or jurisdiction. KSCRPL requires such a recipient to inform himself about and to observe any restrictions at his own expense, without any liability to KSCRPL. Any dispute arising out of this Report shall be subject to the exclusive jurisdiction of the Courts in India.



KEDIA STOCKS & COMMODITIES RESEARCH PVT LTD

Mumbai, India

SEBI REGISTRATION NUMBER - INHO00006156

For more details, please contact: +91 93234 06035 / 96195 51022

Email: info@kediaadvisory.com